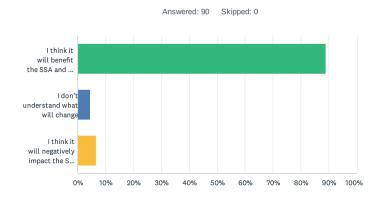


SCIO MEMBER QUESTIONNAIRE - RESULTS

Q5 How do you feel overall about the proposed conversion of the SSA's legal status from unincorporated charity to SCIO?

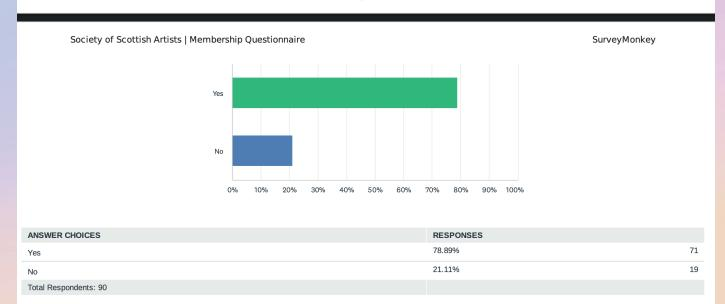


| ANSWER CHOICES | RESPONSES | |
|---|-----------|----|
| I think it will benefit the SSA and its membership | 88.89% | 80 |
| I don't understand what will change | 4.44% | 4 |
| I think it will negatively impact the SSA and its membership (please provide details) | 6.67% | 6 |
| Total Respondents: 90 | | |

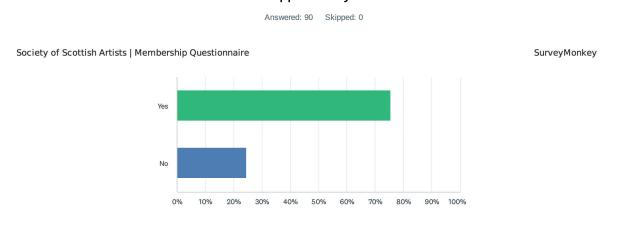
Q6 To change the name from the Society of Scottish Artists to the Scottish Society of Artists:

Answered: 90 Skipped: 0

3/9



Q7 To change the length of tenure for our President and council members from 3 years to 3 years plus an extra 2 if approved by the council.



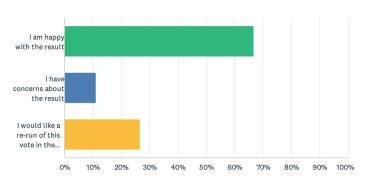
| ANSWER CHOICES | RESPONSES | |
|-----------------------|-----------|----|
| Yes | 75.56% | 68 |
| No | 24.44% | 22 |
| Total Respondents: 90 | | |

Q8 On February 24th the SSA membership voted to change the name of the SSA from the Society of Scottish Artists to the Scottish Society of Artists (86% in favour) and to change the tenure of SSA council and office bearers from 3 years to 3 years plus a further discretionary 2 years. This will only come into effect when we make the change to SCIO and re register the society. 154 members voted on this matter. As many members did not vote, we would like to take this opportunity to ask how you feel about the results of the vote.

Answered: 90 Skipped: 0

Society of Scottish Artists | Membership Questionnaire

SurveyMonkey



| ANSWER CHOICES | RESPONSES | |
|--|-----------|----|
| I am happy with the result | 66.67% | 60 |
| I have concerns about the result | 11.11% | 10 |
| I would like a re-run of this vote in the hope that more members participate | 26.67% | 24 |
| Total Respondents: 90 | | |

Q11 What would be your preferred way to have a say on the proposed changes?

Answered: 90 Skipped: 0



0%

SurveyMonkey

| ANSWER CHOICES | RESPONSES | |
|-------------------------------|-----------|----|
| Online video link Q&A session | 26.67% | 24 |
| Questionnaires like this one | 83.33% | 75 |
| In-person meetings | 8.89% | 8 |
| Social media/email | 17.78% | 16 |
| Total Respondents: 90 | | |

20% 30% 40% 50% 60%

70% 80% 90% 100%

If you have any further questions or comments, please email admin@s-s-a.org